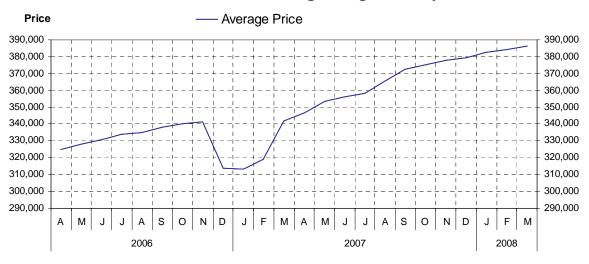
Parksville / Qualicum

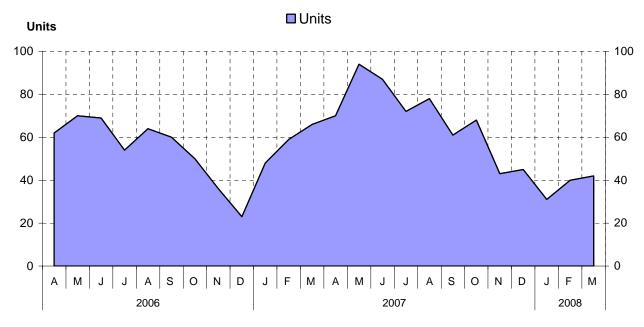
as at March 31, 2008

Cumulative Residential Average Single Family Sale Price



NOTE: Figures are based on a "rolling total" from the past 12 months – i.e. 12 months to date instead of the calendar "year to date".

Single Family Units Reported Sold



Comparative Activity by Property Type

	С	urrent Montl	า	12 Months to Date			
	This Year	Last Year	% Change	This Year	Last Year	Change	
Lots							
Units Listed	10	96	-90%	222	340	-35%	
Units Reported Sold	20	7	186%	133	83	60%	
Sell/List Ratio	200%	7%		60%	24%		
Reported Sales Dollars	\$4,059,500	\$1,880,800	116%	\$25,548,600	\$14,630,300	75%	
Average Sell Price / Unit	\$202,975	\$268,686	-24%	\$192,095	\$176,269	9%	
Median Sell Price	\$180,000			\$175,000			
Sell Price / List Price Ratio	96%	96%		96%	96%		
Days to Sell	229	61	277%	145	74	94%	
Active Listings	118						
Single Family							
Units Listed	123	112	10%	1241	1189	4%	
Units Reported Sold	42	65	-35%	729	679	7%	
Sell/List Ratio	34%	58%		59%	57%		
Reported Sales Dollars	\$15,445,950	\$23,177,879	-33%	\$281,437,550	\$231,517,265	22%	
Average Sell Price / Unit	\$367,761	\$356,583	3%	\$386,060	\$340,968	13%	
Median Sell Price	\$350,000			\$350,000			
Sell Price / List Price Ratio	97%	95%		96%	96%		
Days to Sell	44	55	-20%	59	53	12%	
Active Listings	331						
Condos (Apt)							
Units Listed	28	10	180%	302	231	31%	
Units Reported Sold	6	8	-25%	86	101	-15%	
Sell/List Ratio	21%	80%		28%	44%		
Reported Sales Dollars	\$1,434,900	\$1,608,400	-11%	\$19,384,451	\$36,503,900	-47%	
Average Sell Price / Unit	\$239,150	\$201,050	19%	\$225,401	\$361,425	-38%	
Median Sell Price	295,500			\$209,900			
Sell Price / List Price Ratio	92%	94%		95%	96%		
Days to Sell	139	105	32%	95	52	82%	
Active Listings	110						
Condos (Twnhse)							
Units Listed	17	19	-11%	263	256	3%	
Units Reported Sold	6	7	-14%	138	106	30%	
Sell/List Ratio	35%	37%		52%	41%		
Reported Sales Dollars	\$2,366,800	\$2,810,000	-16%	\$48,489,951	\$35,398,469	37%	

PLEASE NOTE:

Median Sell Price

Days to Sell

Active Listings

Average Sell Price / Unit

Sell Price / List Price Ratio

SINGLE FAMILY property does NOT INCLUDE acreage with house, condominiums, duplex/triplex, mobile homes/on pad, single family waterfront or single family strata. **LOTS** do NOT INCLUDE acreage or waterfront acreage.

-2%

-46%

\$351,376

\$349,900

96%

90

\$401,429

94%

98

\$394,467

\$355,000

100%

54

95

\$333,948

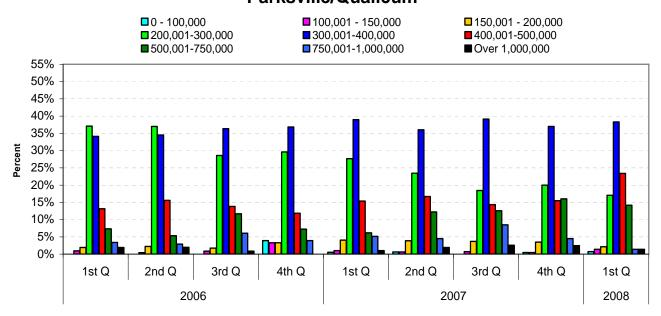
97%

60

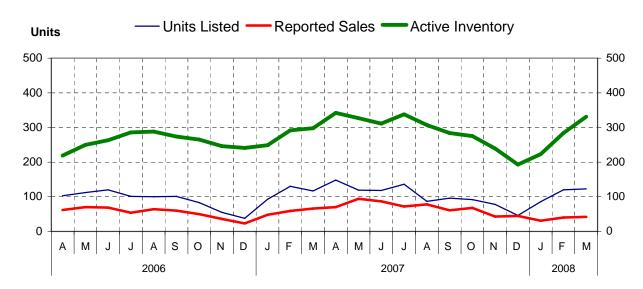
5%

50%

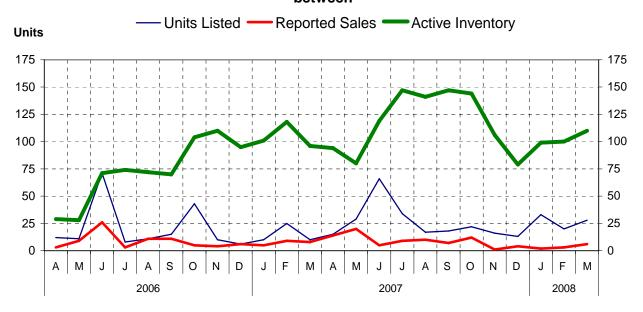
Percentage of Market Share by Price Range Parksville/Qualicum



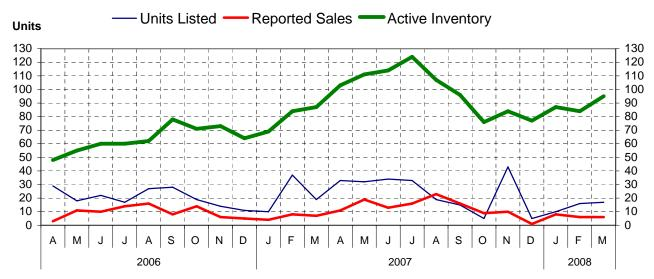
Single Family Comparisons between



Condominium (Apartment) Comparisons between



Condominium (Townhouse) Comparisons between

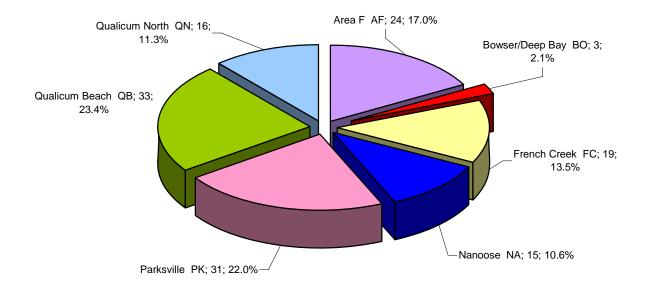


MLS® Single Family Sales Analysis

Unconditional Sales from January 1 to March 31, 2008

	0 - 100,000	100,001- 150,000	150,001- 200,000	200,001- 300,000	300,001- 400,000	400,001- 500,000	500,001- 750,000	750,001- 1,000,000	OVER 1,000,000	Total
Area F AF	0	2	0	9	5	6	2	0	0	24
Bowser/Deep Bay BO	0	0	0	0	2	0	0	0	1	3
French Creek FC	0	0	3	1	9	3	2	1	0	19
Nanoose NA	0	0	0	4	2	3	4	1	1	15
Parksville PK	1	0	0	7	15	6	2	0	0	31
Qualicum Beach QB	0	0	0	1	15	12	5	0	0	33
Qualicum North QN	0	0	0	2	6	3	5	0	0	16
ZONE 5 TOTALS	1	2	3	24	54	33	20	2	2	141

Single Family Sales - Parksville/Qualicum by Subarea



Total Unconditional Sales January 1 to March 31, 2008 = 141

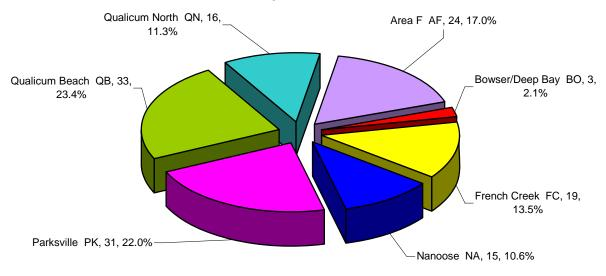
1st Quarter 2008

MLS® Single Family Sales Analysis

Unconditional Sales from January 1 to March 31, 2008

	0 - 100,000	100,001- 150,000	150,001- 200,000	200,001- 300,000	300,001- 400,000	400,001- 500,000	500,001- 750,000	750,001- 1,000,000	OVER 1,000,000	Total
Area F AF	0	2	0	9	5	6	2	0	0	24
Bowser/Deep Bay BO	0	0	0	0	2	0	0	0	1	3
French Creek FC	0	0	3	1	9	3	2	1	0	19
Nanoose NA	0	0	0	4	2	3	4	1	1	15
Parksville PK	1	0	0	7	15	6	2	0	0	31
Qualicum Beach QB	0	0	0	1	15	12	5	0	0	33
Qualicum North QN	0	0	0	2	6	3	5	0	0	16
ZONE 5 TOTALS	1	2	3	24	54	33	20	2	2	141

1st Quarter 2008 Single Family Sales Parksville/Qualicum by Subarea



Total Unconditional Sales January 1 to March 31, 2008 = 141