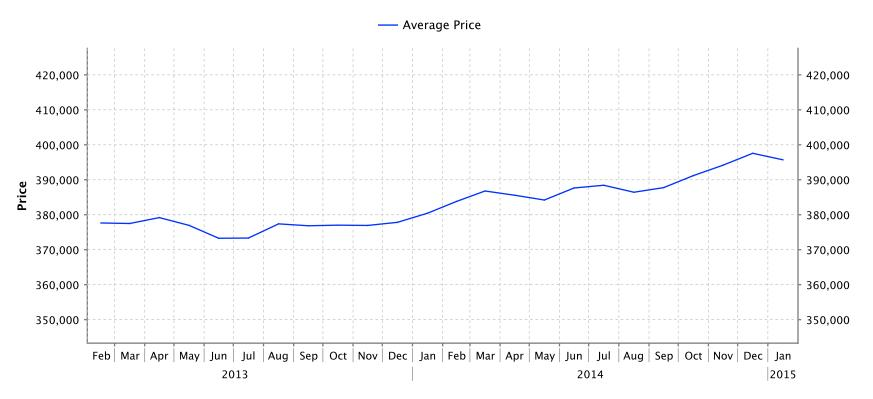
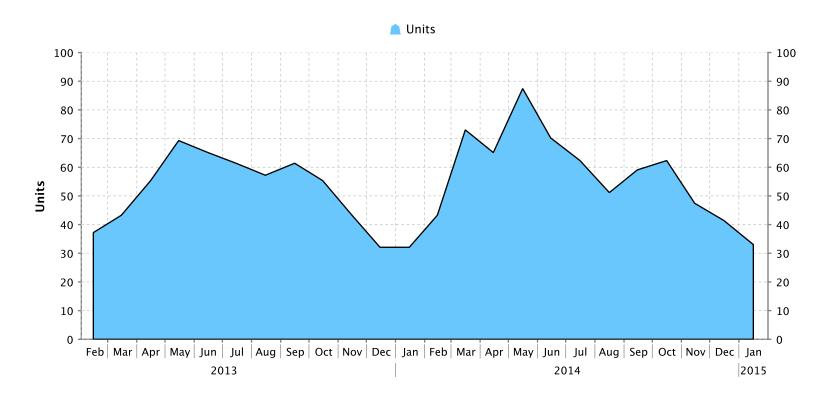
Parksville / Qualicum as at January 31, 2015

Cumulative Residential Average Single Family Sale Price



NOTE: Figures are based on a "rolling total" from the past 12 months – i.e. 12 months to date instead of the calendar "year to date".

Single Family Units Reported Sold



Comparative Activity by Property Type

		Current Month		12 Months to Date						
	This Year	Last Year	% Change	This Year	Last Year	% Change				
Lots										
Units Listed	10	11	-9%	144	129	12%				
Units Reported Sold	1	8	-88%	52	60	-13%				
Sell/List Ratio	10%	73%		36%	47%					
Reported Sales Dollars	\$156,000	\$1,102,000	-86%	\$8,467,150	\$9,575,700	-12%				
Average Sell Price / Unit	\$156,000	\$137,750	13%	\$162,830	\$159,595	2%				
Median Sell Price	\$156,000			\$153,000						
Sell Price / List Price	87%	98%		94%	94%					
Days to Sell	244	45	447%	74	62	20%				
Active Listings	65	47								
Single Family										
Units Listed	103	99	4%	1,168	1,185	-1%				
Units Reported Sold	33	32	3%	693	610	14%				
Sell/List Ratio	32%	32%	0,0	59%	51%	, 0				
Reported Sales Dollars	\$11,880,305	\$12,772,500	-7%	\$274,223,578	\$232,065,975	18%				
Average Sell Price / Unit	\$360,009	\$399,141	-10%	\$395,705	\$380,436	4%				
Median Sell Price	\$340,000	ψοσο, 1 - 1	1070	\$361,000	φοσο, ποσ	470				
Sell Price / List Price	97%	95%		95%	94%					
Days to Sell	49	71	-31%	59	65	-9%				
Active Listings	233	260	3170	33	00	370				
Condos (Apt)	200	200								
• • •	10	40	440/	202	245	C 0/				
Units Listed	16	18	-11%	203	215	-6%				
Units Reported Sold	5	4	25%	67	66	2%				
Sell/List Ratio	31%	22%	4000/	33%	31%	40/				
Reported Sales Dollars	\$1,319,500	\$600,500	120%	\$14,147,752	\$14,305,650	-1%				
Average Sell Price / Unit	\$263,900	\$150,125	76%	\$211,160	\$216,752	-3%				
Median Sell Price	\$220,000	000/		\$201,000	000/					
Sell Price / List Price	91%	98%	400/	92%	93%	70/				
Days to Sell	109	77	42%	90	84	7%				
Active Listings	80	87								
Condos (Patio)	25	2	4700/	04.4	405	000/				
Units Listed	25	9	178%	214	165	30%				
Units Reported Sold	2	1	100%	120	99	21%				
Sell/List Ratio	8%	11%	000/	56%	60%	040/				
Reported Sales Dollars	\$653,145	\$345,000	89%	\$36,427,814	\$27,799,204	31%				
Average Sell Price / Unit	\$326,572	\$345,000	-5%	\$303,565	\$280,800	8%				
Median Sell Price	\$404,145	2001		\$300,500	0.407					
Sell Price / List Price	102%	99%		97%	94%					
Days to Sell	105	66	59%	74	86	-14%				
Active Listings	56	53								
Condos (Twnhse)										
Units Listed	14	10	40%	118	144	-18%				
Units Reported Sold	4	2	100%	54	56	-4%				
Sell/List Ratio	29%	20%		46%	39%					
Reported Sales Dollars	\$1,386,000	\$546,800	153%	\$18,123,565	\$17,607,371	3%				
Average Sell Price / Unit	\$346,500	\$273,400	27%	\$335,622	\$314,417	7%				
Median Sell Price	\$355,000			\$350,000						
Sell Price / List Price	97%	91%		96%	95%					
Days to Sell	58	102	-43%	92	83	11%				
Active Listings	38	44								

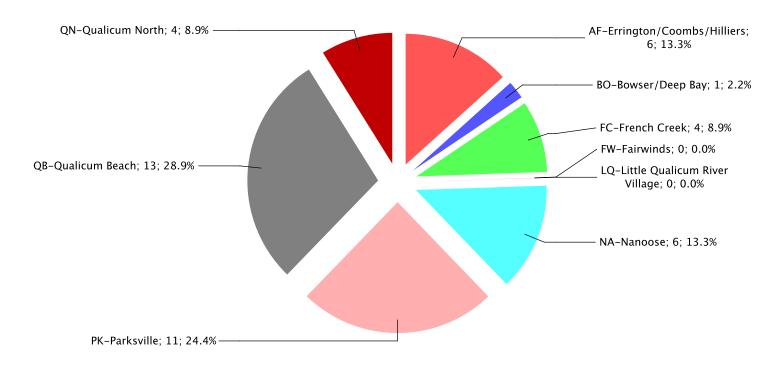
PLEASE NOTE: SINGLE FAMILY property does NOT INCLUDE acreage with house, condominiums, duplex/triplex, mobile homes/on pad, single family waterfront or single family strata. **LOTS** do NOT INCLUDE acreage or waterfront acreage.

MLS® Single Family Sales Analysis

Unconditional Sales from January 1 to Jan 31, 2015

	0- 150,000	150,001- 200,000	200,001- 250,000	250,001- 300,000	300,001- 350,000	350,001- 400,000	400,001- 450,000	450,001- 500,000	500,001- 600,000	600,001- 700,000	700,001- 800,000	800,001- 900,000	900,001- 1 Mil	OVER 1 Mil	Total
AF-Errington/Coombs/Hilliers	0	0	0	2	0	1	0	2	1	0	0	0	0	0	6
BO-Bowser/Deep Bay	0	0	0	0	0	0	0	1	0	0	0	0	0	0	1
FC-French Creek	0	1	0	1	1	1	0	0	0	0	0	0	0	0	4
FW-Fairwinds	0	0	0	0	0	0	0	0	0	0	0	0	0	0	0
LQ-Little Qualicum River Village	0	0	0	0	0	0	0	0	0	0	0	0	0	0	0
NA-Nanoose	0	0	0	0	1	2	0	0	2	0	0	0	0	1	6
PK-Parksville	0	0	1	4	2	1	2	1	0	0	0	0	0	0	11
QB-Qualicum Beach	0	0	0	0	5	1	2	1	2	1	1	0	0	0	13
QN-Qualicum North	0	0	0	1	1	0	1	0	1	0	0	0	0	0	4
Zone 5 TOTALS	0	1	1	8	10	6	5	5	6	1	1	0	0	1	45

Parksville / Qualicum - Single Family Sales by Subarea



Total Unconditional Sales January 1 to January 31, 2015 = 45